

2 May 2023

Company Announcements Office ASX Limited Exchange Office Level 4, 20 Bridge Street Sydney NSW 2000

Dear Sir/Madam,

Presentation – Macquarie Australia Conference

Please find attached the Company's presentation to be presented by the CEO and Managing Director Mark Schubert at the Macquarie Australia Conference today.

This announcement was authorised for lodgement by the Board of Cleanaway.

Yours sincerely

Dan Last Company Secretary

Cleanaway Waste Management Limited is Australia's leading total waste management, industrial and environmental services company. Our team of more than 6,600 highly trained employees are supported by a fleet of over 5,000 specialist vehicles working from approximately 250 locations across Australia. With the largest waste, recycling and liquids collections fleets on the road - and supported by a network of recycling facilities, transfer stations, engineered landfills, liquids treatment plants and refineries - we are working hard to deliver on our mission of making a sustainable future possible together for all our stakeholders.



Macquarie Australia Conference 2 May 2023

Presenter

Mark Schubert, Managing Director & CEO

Cleanaway Waste Management Limited

Australia's leading total waste management services provider

Disclaimer

Forward looking statements – This presentation contains certain forward-looking statements, including with respect to the financial condition, results of operations and businesses of Cleanaway Waste Management Limited ("CWY") and certain plans and objectives of the management of CWY. Forward-looking statements can generally be identified by the use of words including but not limited to 'project', 'foresee', 'plan', 'guidance', 'expect', 'aim', 'intend', 'anticipate', 'believe', 'estimate', 'may', 'should', 'will' or similar expressions. All such forward-looking statements involve known and unknown risks, significant uncertainties, assumptions, contingencies and other factors, many of which are outside the control of CWY, which may cause the actual results or performance of CWY to be materially different from any future results or performance expressed or implied by such forward-looking statements. Such forward-looking statements apply only as of the date of this presentation.

Factors that could cause actual results or performance to differ materially include without limitation the following: risks and uncertainties associated with the Australian and global economic environment and capital market conditions, cyclical nature of various industries, the level of activity in Australian construction, manufacturing, mining, agricultural and automotive industries, commodity price fluctuations, fluctuation in foreign currency exchange and interest rates, competition, CWY's relationships with, and the financial condition of, its suppliers and customers, legislative changes, regulatory changes or other changes in the laws which affect CWY's business, including environmental and taxation laws, and operational risks. The foregoing list of important factors and risks is not exhaustive.

To the fullest extent permitted by law, no representation or warranty (express or implied) is given or made by any person (including CWY) in relation to the accuracy or completeness of all or any part of this presentation, or any constituent or associated presentation, information or material (collectively, the Information) or the accuracy or completeness or likelihood of achievement or reasonableness of any forward-looking statements or the assumptions on which any forward-looking statements are based. CWY does not accept responsibility or liability arising in any way for errors in, omissions from, or information contained in this presentation.

The Information may include information derived from public or third party sources that has not been independently verified.

CWY disclaims any obligation or undertaking to release any updates or revisions to the Information to reflect any new information or change in expectations or assumptions, except as required by applicable law.

Investment decisions – Nothing contained in the Information constitutes investment, legal, tax or other advice. The Information does not take into account the investment objectives, financial situation or particular needs of any investor, potential investor or any other person. You should take independent professional advice before making any investment decision.

All amounts are in Australian dollars unless otherwise stated. A number of figures in the tables and charts in the presentation pages have been rounded to one decimal place. Percentages (%) have been calculated on actual whole figures.

Unless otherwise stated, all earnings measures in this presentation relate to underlying earnings.

Underlying earnings are categorised as non-IFRS financial information and therefore have been presented in compliance with ASIC Regulatory Guide 230 – Disclosing non-IFRS information, issued in December 2011. Refer to CWY's Directors' Report for the definition of "Underlying earnings". The term EBITDA represents earnings before interest, income tax, and depreciation, amortisation and impairments and the term EBIT represents earnings before interest and income tax expense.

This presentation has not been subject to review or audit.





Agenda and Overview

H2 2023 Progress

- ✓ Significant progress made on the four key areas that will improve margins:
 - · Commodity margin restored
 - Vacancies and labour productivity improving
 - Queensland Solids Collections improving
 - Health Services new autoclaves operating 24/7

+ Blueprint 2030 Progress

✓ Executing on Blueprint 2030 with significant strategic progress and momentum, underpinning longer term value creation

= Blueprint 2030 Financial Ambition

- With the business now stabilised, expect to see reporting of progress toward medium-term financial ambition
- Margin recovery to drive solid EBIT growth and together with Blueprint 2030 initiatives will establish our overall financial ambition

Guidance and Strategy Day

- ✓ Reaffirming guidance from February 2023
- ✓ Continuation of market strategy days with 21 June 23 focusing on Blueprint2030 through a Victorian Solids lens







Commodities (OCC) Recovery

Higher prices and lower rebates in H2...



....partially recovering first half earnings and restoring margin as expected

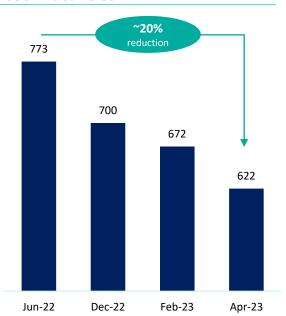




Labour Progress

Vacancies continue to decline across the organisation...

Labour Vacancies



Overview

- Normal group wide vacancy rate is ~300-400
- Multiple initiatives previously implemented addressing vacancies and labour productivity:
 - Accessing different labour pools
 - Female Driver Academy
 - Runner to Driver
 - Recruitment Process Outsourcing
 - Supervisor backfilling
 - Branch level visual management boards

Benefits of initiatives are being realised:

- ✓ Lower vacancies
- ✓ Monthly voluntary turnover in March 10% lower than YTD average and 26% lower than YTD peak
- ✓ Increases in labour efficiency and productivity with March overtime 5% lower than average month since vacancy peak in November
- ✓ Female representation up 320bps or 16% over the last 18 months to 22.7%

....with a focus on improving productivity at branches



Queensland Solids Progress

Visual management boards allow us to learn from yesterday to improve today...

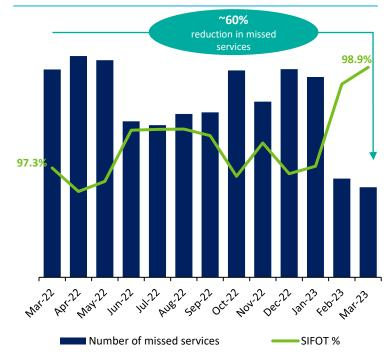
Overview

- Recent challenges predominantly related to Metro C&I
- Focus on attracting and retaining drivers and mechanics
- Reduction in open vacancies and % overtime
- Labour productivity and business recovery tracked on visual management boards
- Performance improvement plans in place with granular initiatives to improve profitability
- Driven significant improvement in Service in Full On-Time

Visual Management Board



Service in Full on-time - Metro C&I



....enabling shorter-cycle operational control and improvements



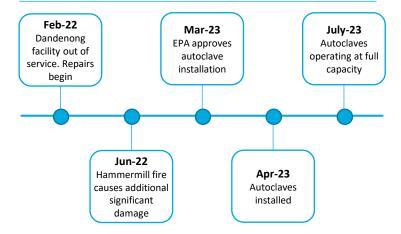


Health Services Progress

Two autoclaves installed in Victoria...



Dandenong Health - Timeline



Progress to date

- ✓ Returning to BAU post COVID
- ✓ Focus on improving equipment reliability across network
- ✓ Targeting transport efficiency improvements
- ✓ Winding down significant alternative disposal costs related to the loss of the Hammer Mill

....with commissioning complete and ramping up to full capacity through Q423



Blueprint 2030 Progress

We are executing our detailed plans across the 3 pillars and 14 blueprints....

Operational Excellence

'+ improved profitability'

Progress report Progress report

- Digitisation and automation through
 CustomerConnect being delivered
- ✓ Data & Analytics programs
- √ Salesforce effectiveness
- ✓ Digitisation of the workshops

Strategic Infrastructure Growth

'+ accretive investments'

- ✓ 2 X EfW sites acquired
- ✓ GRL business acquired
- ✓ C&D and CDS verticals stood up
- √ 3X mechanical plastic pelletising facilities underway or completed
- ✓ Expanded core infrastructure

Sustainable Customer Solutions

'+ greater market share'

Progress report

- ✓ Carbon and Sustainability capability installed
- ✓ GHG targets aligned to 1.5°C and on-track
- ✓ Materially improved gas capture efficiency
- ✓ Supplier of choice award
- ✓ I&WS expansion into Oil & Gas sector





- ✓ Established our Foundations: Safety, Environment & People
- $\checkmark \ {\it Capability installed to deliver global industry-leading HSE performance}$

.....that will drive growth and shareholder value



Energy-from-Waste

Potential to create attractive shareholder returns through a platform business ...



Overview

- Well positioned to capitalise on opportunity
- Modest capital investment to-date focused on creating option value
- Preparing for projects on a 100% equity basis to maximise our flexibility in the planning phase
- Equity ownership may change over time
- Value-led, returns-led approach to capital deployment
- Nature of EfW cash flows support higher gearing with a commitment to maintain investment grade credit profile
- Planning Permit and Development Licence approvals submitted for Melbourne project

.....and value led, returns led final investment decisions timed to market conditions



Victorian Container Deposit Scheme

TOMRA Cleanaway appointed Network Operator for Zones 1 and 4

Overview

- Commencement: 1 Nov 2023
- TOMRA Cleanaway JV responsible for network of return points, including Reverse Vending Machines, over-the-counter drop offs and automated depots.
- JV responsible for ensuring the resources collected through the scheme are sent to appropriate destinations for recycling
- Zones 1 and 4
 - ~33% of the state of Victoria in geographic terms with a population of over 2 million
 - ~500k containers p.a. expected to be collected
- Circular Plastic Australia facilities in Altona, Laverton and Albury-Wodonga anticipated to process some of the resources collected, creating highly circular domestic solution
- ~\$40 million capital investment
- Attractive return profile based on a progressive ramp up in scheme participation

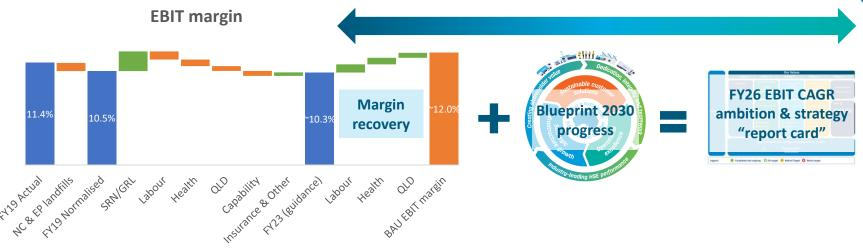
Victorian Network Operators





Margin Evolution

Strong EBIT growth expected over next 24 months driven by margin recovery and Blueprint 2030 progress



Commentary

- · Continuing to execute initiatives to resolve labour productivity
- · Focused plan for restoration of Health Services margin underway
- Improved performance of Queensland business unit delivered through network and labour optimisation
- Margin recovery to drive solid EBIT growth and together with Blueprint 2030 initiatives will establish our overall financial ambition
- Ambition will be centered around continuously improving ROIC¹ and growing EBIT (CAGR range)





Conclusion

Reaffirming Guidance

- Consistent with our prior expectations, FY23 underlying EBITDA including GRL is expected to be approximately \$670 million
- Depreciation and amortisation is expected to be approximately \$370 million resulting in EBIT of approximately \$300 million



Where: Melbourne

When: 21 June 2023

Focus: Blueprint 2030 in action through a lens of Victorian SWS

- Energy-from-Waste
- Workshop digitisation
- Container Deposit Scheme
- Operating Model
- HS&E Strategy and Program
- Format: In-person and webcast













For further information contact:

Richie Farrell, Head of Investor Relations +61 409 829 014 Richie.Farrell@cleanaway.com.au

